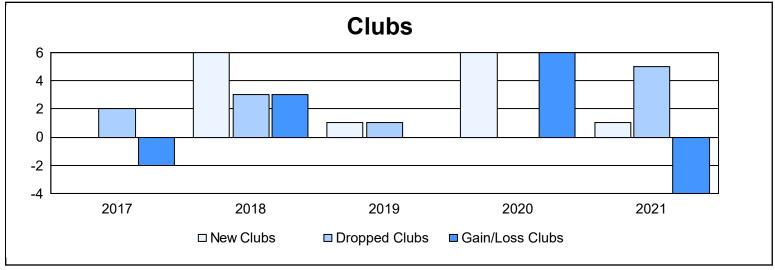
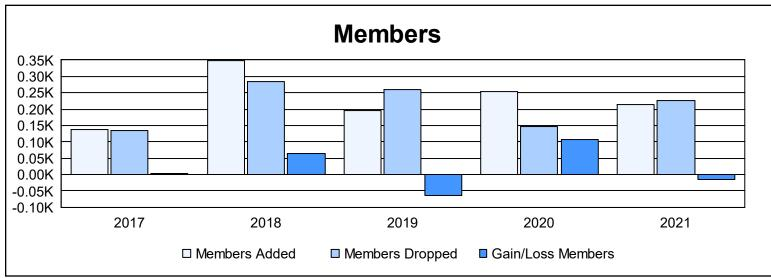
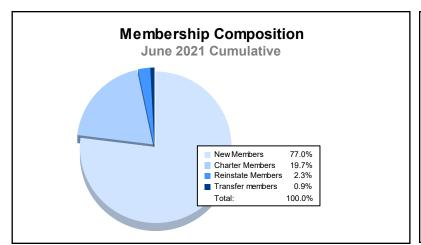
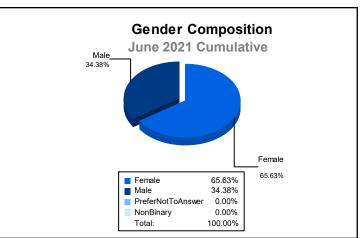
District 204 As of June 2021 Cumulative

Year	New Clubs	Dropped Clubs	Gain/ Loss Clubs	New Members	Charter Members	Reinstate Members	Transfer Members	Total Member Added	Total Members Dropped	Gain/ Loss Members
2016-2017	0	2	-2	137	0	2	0	139	135	4
2017-2018	6	3	3	175	163	8	1	347	284	63
2018-2019	1	1	0	104	70	16	5	195	260	-65
2019-2020	6	0	6	107	128	17	1	253	147	106
2020-2021	1	5	-4	164	42	5	2	213	227	-14
Average	3	2	1	137	81	10	2	229	211	19









MBR0065 Page 2 of 2 5/10/2022 2:54:25AM